

A Product of Archer Company USA, Inc.

Non-Explosive Controlled Demolition Agent By providing silent expansive cracking

For Demolition, Reinforced Concrete Cutting, Excavating, Rock Breaking, Stone Quarrying, Mining and More ...



HIGHLIGHTS

- Amazing 18,000 PSI expansive strength when mixed with water.
- Easy to use, just mix with water, pour into holes, then it expands.
- Cracks reinforced concrete and rocks safely and quietly.
- An alternative to blasting, diamond blade saw, hydraulic breaker and jackhammer, which is safer, more efficient, works without noise, vibration, dust by providing silent expansive cracking.
- No special permit, insurance, training or equipment needed.
- MSDS (Material Safety Data Sheet) is available upon request.

CONTENTS:

Introduction	Page
Job Photos	
◆ <u>Demolition</u> & Reinforced <u>Concrete Cutting</u>	3
◆ <u>Rock Breaking</u> & <u>Excavating</u>	7
◆ Quarrying Granite, Marble, Limestone, Onyx	9
◆ Underwater Demolition	11
Usage Instruction	12
Drilling Design	15
Material Safety Information	Back

Archer Company USA Inc is the manufacturer of Dexpan®

Toll-Free: 1-866-272-4378 Web: www.Dexpan.com

Tel: 575-874-9188 (Se Habla Español)



For Demolition, Reinforced Concrete Cutting, Excavating, Rock Breaking, Stone Quarrying, Mining and More ...

What is Dexpan®?

Dexpan® is a powder with amazing 18,000 PSI expansive strength when mixed with common water. Poured into holes, <u>Dexpan®</u> breaks reinforced concrete & rock safely and quietly, while providing *SILENT* cracking. Since Dexpan® provides controlled demolition according to



*Packing I: 44 lb. box (includes Four 11 lb. bags)
* Packing II: 11 lb. plastic container

drilling patterns, it is very easy to break reinforced concrete and all kinds of stone into desired sizes and shapes, without noise, vibration or dust. In demolition, concrete cutting & excavating industry, Dexpan® helps you to break reinforced concrete and rock into chunks, so you may easily cut off rebar, haul it

away with a crane or truck without damage remaining part. In mining and quarrying industry, Dexpan® helps to achieve perfect slabs and blocks from limestone, onyx, marble, granite or any other type of stone you are working with. Compares to blasting, Dexpan® avoids waste of valuable stone, high insurance, costly storage and labor. Dexpan® can also be applied along with traditional methods like prime cord, hydraulic breaker, diamond blade saw and jackhammer to help cut cost, work time and increase safety, Plus silent operation, Dexpan® is perfect for residential, school and airport area. Dexpan® helps your work to become more efficient and cost effective.

What can Dexpan help you with?



- **Demolition and Concrete Cutting**
- ◆ Demolition of mass reinforced concrete, foundations for machinery, piers, pillars, beams, bridges, retaining walls
 - ◆ Partial demolition of various concrete structures ◆ Reinforced concrete cutting

Excavating and Rock Breaking

- ◆ Excavation of rock ◆ Splitting of boulders
- ♦ Rock and slab breaking for road expansion
 ♦ For resident development
 - Excavation associated with tunneling
 - Trenching shaft sinking
 - ♦ For various types of construction work

Stone Quarrying and Dimension

♦ Non-Explosive limestone, onyx, marble, granite quarrying ♦ Controlled expansive cracking to avoid waste of Valuable stone

Types of Dexpan®

(Depending on rock / concrete temperature)

Dexpan® I 77 to 104 F° (25 to 40 C°) **Dexpan® II** 50 to 77 F° (10 to 25 C°) **Dexpan® III** 23 to 50 F° (-5 to 10 C°)



For Demolition, Reinforced Concrete Cutting, Excavating, Rock Breaking, Stone Quarrying, Mining and More ...

Non-Explosive Demolition of Highway Bridge Piers

At Biggs Army Airfield, El Paso, Texas United States 2007









Ferry Concrete Ballast Removal Concrete Opening Magazine, United States 2006







Contents (All well and and offers of the Content during the pile and an ext all the content during the pile and are all the content fugures. The Content fugures are content for the content fugures and the content fugures are content and content content fugures. The content content is all content of permitted by the content of the content and content and content and content content and content content and content conten









For Demolition, Reinforced Concrete Cutting, Excavating, Rock Breaking, Stone Quarrying, Mining and More ...

Noiseless Concrete Breaking in Residential Area

West Virginia, United States 2003









Demolition of Street Light Posts

New Mexico, United States 2008















For Demolition, Reinforced Concrete Cutting, Excavating, Rock Breaking, Stone Quarrying, Mining and More ...

Demolition of Reinforced Concrete Foundations

United States 2004

These concrete bases were heavily reinforced with rebar.



This base was 4' wide x 7'3" long x 2' high. Reinforced with rebar. Look at the great results of Dexpan



This motor base was 3' x 3' x 3', with a few holes and Dexpan. It came apart in short order.



This base is 7'3" on the long sides and 4'7" wide and 10" high. It had 3 mats of #6 rebar with dowels every 12" around the perimeter. Take note of the heaving in the center of the base. Approximately 1 1/2 cases of Dexpan were used. The holes were drilled in 12" deep.



This is a side view showing the first of 4 layers of rebar in this base. These are #6 rebar (3/4" diameter). The dowels coming out of the footing are #8 rebar (1" diameter). They are not shown in this photo.



Swimming Pool Demolition

United States 2005







For Demolition, Reinforced Concrete Cutting, Excavating, Rock Breaking, Stone Quarrying, Mining and More ...

Non-Explosive Demolition of a School Stadium

Dallas, Texas United States 2002



Controlled Demolition of Reinforced Concrete Wall

that close to pumps and pipes New York, United States 2003





The need for DEXPAN on this job was in an area where no pneumatic dust or noise was allowed and it was an area with pumps, the area was not accessible for machines.

Visit us at www.Dexpan.com to view more job photos in full size.



For Demolition, Reinforced Concrete Cutting, Excavating, Rock Breaking, Stone Quarrying, Mining and More ...

Non-Explosive Rock Blasting, Breaking & Excavation

United States 2004



"Today we worked on an area that required non-explosive rock excavation in the area of the north courtyard. We drilled a large area of what appeared to be pinnacle or bed rock. The rock being very steeply sloped and irregular it is hard to be extremely accurate on yards, but the holes (varying from 6 to 10 feet) are easily measured. We drilled the rock on an 18" pattern. We used (39) 11-pound bags (429 lbs.) of Dexpan to fill 183.83 lineal feet of hole today. 1 trackmounted drill w/ operator worked 7 hrs. and 6 men worked approximately 2.5 hrs. to perform the necessary operations. An air compressor was also used to clean rock surface and holes before filling. Jessie Scarborough from S&ME was on site monitoring operations.'

...... **Granite Boulder Breaking**

United States 2004







*Archer Company USA Inc is the manufacturer of DEXPAN.




For Demolition, Reinforced Concrete Cutting, Excavating, Rock Breaking, Stone Quarrying, Mining and More ...

Rock Breaking for Swimming Pool Project

United States 2004





view more job photos in full size.



For Demolition, Reinforced Concrete Cutting, Excavating, Rock Breaking, Stone Quarrying, Mining and More ...

Non-Explosive Limestone Quarrying

Missouri, United States 2004









Non-Explosive Granite Quarrying

Idaho, United States 2004







For Demolition, Reinforced Concrete Cutting, Excavating, Rock Breaking, Stone Quarrying, Mining and More ...

Non-Explosive Marble Quarrying

Torréon, Mexico 1995













Non-Explosive Sandstone Quarrying



Dexpar



Dexpan is Perfect for controlled mining and quarrying to avoid waste of valuable stone and to work safer.



For Demolition, Reinforced Concrete Cutting, Excavating, Rock Breaking, Stone Quarrying, Mining and More ...

*Underwater Demolition of Bridge Piers

United States 2007 *Used plastic tubing to keep Dexpan from water.













*Underwater Rock Breaking

Cancun, Mexico 2007 *Used plastic tubing to keep Dexpan from water.











Please ALWAYS wear







Concrete Demolition and Rock Breaking has never been EASIER! 3 Easy Steps to SUCCEED: Drill, Mix & Fill

- 1) Drilling *Please call for applications with depths less than 6 inch.
- Use 1.5 inches (3.8 cm) drill bit, holes should be drilled 1 ft (30 cm) apart. 80-90% of the depth, do not go through. (Diagram 1)

2) Mixing

- In a bucket, combine **0.4 gallons** (1.5 liters) of water with one 11 lb. (5 kg.) bag of Dexpan[®]. (Diagram 2)
- Mix well to a slurry. (a drill and paddle is recommended)

3) Filling

*Use of Dexpan in Extreme Hot Temperature could cause Blowouts.

• Dexpan® slurry should be poured into holes within 10-15 minutes after mixing. (Diagram 3)

Coverage: Normally one 11 lb. (5 kg.) bag of Dexpan® can fill up to 9 lineal feet (2.5 meters) of 1.5 inches (3.8 cm) diameter holes.

Cracking Or Cutting Time: Properly mixed, the cracks may appear after 2~8 hours of filling drilled holes, depending on drilling patterns, temperature, humidity, rock or concrete hardness. Give it 24 hours for best results.

WARNING!

IMPORTANT SAFETY PRECAUTIONS and FIRST AID:

Read safety and operation instruction CAREFULLY.

- SAFETY GOGGLES, RUBBER GLOVES and a DUST-PROOF MASK is required.
- **WARNING** BLOWOUTS may occur! DO NOT look directly into filled holes.
- DO NOT breathe in dust. AVOID eye and skin contact. If eye or skin contact should occur, rinse it off IMMEDIATELY and consult doctor.
- Choose correct type of Dexpan based on rock / concrete temperature.
- Keep Dexpan® in DRY storage. Seal box / bag after use.

MSDS (Material Safety Data Sheet) and Limited Warranty are available at www.Dexpan.com

For technical support, Please call our Toll-Free 1-866-272-4378 or 575-874-9188 (USA)







For Demolition, Reinforced Concrete Cutting, Excavating, Rock Breaking, Stone Quarrying, Mining and More ...

Limited Warranty

- For best results, drilling and mixing are critical to Dexpan®.
 First time users are highly recommended to call our FREE technical support group before use (Tel: 575-874-9188).
- All products of Archer Company USA (DBA Dexpan USA) are warranted to be free from defects in materials or workmanship for one year from the date of purchase.
- Within this period, Archer (Dexpan) will, at its sole option, replace
 any products that fail in proper and normal use. Such replacement
 will be made at no charge to the customer, provided that the customer
 shall be responsible for any transportation cost.
- This warranty does not cover failures due to abuse, misuse, accident, or unauthorized alterations. Always follow safety precautions and usage instruction on our website.
- Written description of problem and supporting job photos are necessary to warrant this claimer.

Disclaimer

- Dexpan® may be used to break concrete including reinforced concrete, rocks including limestone, granite, marble, onyx, and flagstone. Call before you try on other material. (i.e. porous or decomposed rocks.)
- Breakage or cracks vary due to drilling pattern done by customer.
 Archer (Dexpan) is not responsible for any unexpected results.
- Cracking Time is not guaranteed. Allow at least 24 hours for complete set time. Archer (Dexpan) is not responsible for any job delay lost.

Procedure for Claims under Limited Warranty

Archer (Dexpan) will help customer to resolve the problem:

- In the event Dexpan® does not work, allow an extra 48 hours. If it
 fails after 48 hours, contact technical support before you try other
 means. Do not remove Dexpan® from holes. This may void the
 warranty if the Dexpan® is removed.
- Take photos showing job was done according to proper procedures. A
 written description showing purpose of the job, dimensions, drilling
 patterns, depth of holes, water mixing rate, weather and temperature.
 Both description and job photos are necessary to obtain warranty
 service.
- Archer (Dexpan) gives customer an analysis report showing what could be the problem. Onsite technical support may be requested for larger projects.
- Archer (Dexpan) will honor this warranty based on the evidence provided and approval.





Video 2: How to use Dexpan?





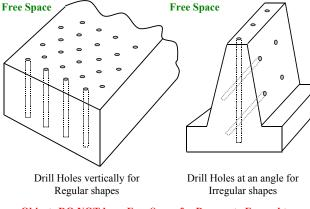
For Demolition, Reinforced Concrete Cutting, Excavating, Rock Breaking, Stone Quarrying, Mining and More ...

Usage Tips: (call 866-272-4378 if you have any questions)

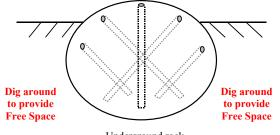
- Well Designed Hole Drilling Pattern will minimize consumption of Dexpan® by cutting into desired sizes.
- To insure success, Dexpan® needs FREE SPACE to expand to.
- For better results, it is important to note both air and material temperature. Material temperature is the temperature inside of the rock or concrete which can be different from the air temperature.
- In summer, the best time to use Dexpan® is in the morning when material temperature is cool.
- In summer, cover holes from direct sunlight to avoid blow-out.
 Example: using a tarp or damp hay to provide shade.
- If Dexpan[®] completely dries into powder and did NOT crack, pour additional water onto Dexpan[®] filled holes.

Hole Drilling Designs:

Objects have Free Space for Dexpan to Expand to:



Objects DO NOT have Free Space for Dexpan to Expand to:



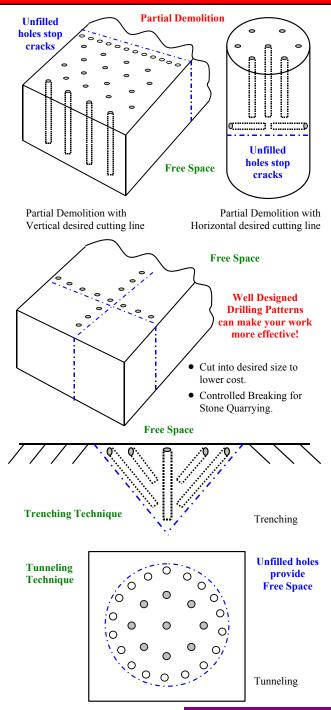
Underground rock Excavation

- Hole filled with DEXPAN
- Empty Hole

 Desired cutting line



For Demolition, Reinforced Concrete Cutting, Excavating, Rock Breaking, Stone Quarrying, Mining and More ...





For Demolition, Reinforced Concrete Cutting, Excavating, Rock Breaking, Stone Quarrying, Mining and More ...

Brief Material Safety Information

Conforms to ANSI Z400.1-2004 Standard (United States, Canada, Mexico) Complete MSDS, Usage Instruction and Warranty are available at www.Dexpan.com

Warning: Irritating Material, Hazardous to Humans and Domestic Animals



CAUSES EYE AND SKIN IRRITATION, MAY CAUSE RESPIRATORY TRACT IRRITATION. Avoid contact with eyes, skin and clothing. Avoid breathing dust. Use only with adequate ventilation. Keep container tightly closed and sealed until ready to use. Wash thoroughly after handling.

Composition / Information on ingredients:

Name	CAS number	%
Calcium Hydroxide	1305-62-0	60-100
Silica, Vitreous	60676-86-0	5-10
Diiron Trioxide	1309-37-1	1-5
Aluminum Oxide	1344-28-1	1-5

First Aid +

Eve or Skin Contact: Immediately flush eyes or skin with plenty of water for at least 20 minutes. Get medical attention.

Inhalation: Move exposed person to fresh air. If not breathing, if breathing is irregular or if respiratory arrest occurs, provide artificial respiration or oxygen by trained personnel. Get medical attention.

Ingestion: Wash out mouth with water. Do not induce vomiting unless directed to do so by medical personnel. Never give anything by mouth to an unconscious person. Get medical attention immediately.

Environmental Precautions

NO KNOWN significant effects or critical hazards.

The product itself and its products of degradation are NOT toxic.

Storage and Waste Disposal

Keep container tightly closed. Keep DRY in storage. Keep out of reach of children

The generation of waste should be avoided or minimized wherever possible. Avoid dispersal of spilled material, runoff and contact with soil, waterways, drains and sewers.

Visit Dexpan® at Trade Shows









National Demolition Association

World of Concrete International Society of Explosives Engineers

StonExpo

Toll-Free **1-866-272-4378** or 575-874-9188 (Se Habla Español) Web: www.Dexpan.com